## International Journal of Management, IT & Engineering

Vol.10 Issue 3, March 2020,

ISSN: 2249-0558 Impact Factor: 7.119

Journal Homepage: http://www.ijmra.us, Email: editorijmie@gmail.com

Double-Blind Peer Reviewed Refereed Open Access International Journal - Included in the International Serial Directories Indexed & Listed at: Ulrich's Periodicals Directory ©, U.S.A., Open J-Gate as well as in Cabell's Directories of Publishing Opportunities, U.S.A

# TO STUDY THE CREATION FOR m-DESK HYPERVISOR BY USING SIMPLE PHYSICS BASED MODELS

Anshu Mali Bhushan, Research Scholar, Dept. of Computer Science, Himalayan Garhwal University, Uttarakhand Dr. Harsh Kumar, Professor, Dept. of Computer Science, Himalayan Garhwal University, Uttarakhand

## **ABSTRACT**

The information regarding the phases of the mDesk hypervisor is discussed in depth in this research. The motivation for establishing a new hypervisor, how the problem is found, which benefits will be realised after giving the solution, and how the goal is attained are all covered in the ideation phase. The design phase demonstrates how to create a simple mDesk hypervisor architecture with appropriate techniques and illustrates how to easily manage its user interfaces. The implementation phase focuses on the development of the mDesk hypervisor. The installation procedure is broken down into subsections that look at the pre-installation and post-installation procedures, using activity diagrams to describe each approach. The steps of the mDesk hypervisor are covered in this chapter. The genesis phase has the effect of developing a model for the mDesk hypervisor, which includes the architecture, techniques, and user interface. This phase explains how to assign resources to VMs for OS installation and network configuration in the mDesk hypervisor. This chapter also describes strategies for students, system administrators, and researchers to become familiar with the Type-1 hypervisor and its capabilities, as well as the know-how of making efficient use of hardware resources.

**KEY WORDS:** mDesk hypervisor, VMs for OS installation, Virtualization, virtual machine.

## 1. INTRODUCTION

Virtualization is another innovation that permits you to take advantage of your processing assets. Generally, the registering society has utilized double boot, live boot, or virtualization advances to run two working frameworks on a solitary PC. The actual machine is stacked with in excess of two working frameworks in the double boot strategy. The double working framework is exclusively introduced in the actual machine's current circumstance. The working framework is stacked straightforwardly into the essential

memory of the actual PC. The working framework is given autonomous admittance to the equipment assets. Each working framework's allotted asset is isolated from the genuine machine. Introducing the double working framework on a solitary workstation requires no outsider programming. Whenever the framework is booted at a given moment, just a single working framework is dynamic, which suggests the working framework approaches all equipment assets. If the client has any desire to stack another working framework, the actual PC should be compelled to reboot/restart for the boot menu to pick the favored working framework. Assuming one of the working frameworks falls flat, the whole actual machine can be impacted.

Virtualization innovation partitions an actual PC into more than one free PC. By dividing an actual machine utilizing numerous methodologies, this virtualization innovation upholds different working frameworks. Concurrent working conditions are sent over a similar actual PC to work on the proficiency of actual PCs by empowering virtualization. Separation, equipment autonomy, epitome, execution and proportionality, control, and similarity are largely standards that should be laid out consequently when constructing a virtual machine.

The virtualizable processor detaches the VM, permitting any guidance to be changed or the confounded machine to be tried in any capacity. Unquestionably the most elevated special mode can play out this detachment cycle. There are two kinds of guidance sets: advantaged and non-special. The machine has two methods of activity: client and part/manager. A special guidance is one that must be executed by the portion, while a non-favored guidance can be executed by the client or any program. In an Operating System (OS), the part mode permits the execution of both advantaged and non-favored guidelines; in any case, the client mode can execute non-special directions, and when an advantaged guidance is run in this mode, a hinder happens. Interfere with Service Routine will deal with this intrude on (ISR). The hypervisor is accountable for getting to equipment assets. The hypervisor runs in boss mode, while the visitor Operating Systems run in client mode. The hypervisor, which is executed by the Operating System, deciphers any special directions.

The Operating System controls admittance to equipment assets in non-virtualized frameworks. Non-favored directions are just executed in client mode, while advantaged guidelines are just executed in manager mode. Albeit the Operating System runs in manager mode, the projects run in client mode.

## 1.1 HYPERVISOR OR VIRTUAL MACHINE MONITOR

A virtual machine that is dealt with by programming is alluded to as copied equipment. A virtual machine screen (VMM) or hypervisor it's called. The VMM screens the turn of events and execution of virtual machines. A solitary actual machine is partitioned into an enormous number of virtual machines, every one of which is controlled by an alternate working framework. The hypervisor can deal with this interaction. The VMM programming layer permits you to run a few virtual machines on a solitary actual PC. The hypervisor is liable for dealing with the host processor and assets, apportioning memory to VMs, and guaranteeing that VMs don't slow down each other. A host OS is the actual machine's essential/major working framework that permits it to deal with a few virtual working frameworks. This have OS utilizes the actual machine's assets and disseminates them to virtual OSs as required. A visitor OS is an optional/minor working framework that works in a virtual climate without the need of devoted equipment assets.

Hypervisors like VMware ESXi Server, Hyper-V, Citrix, KVM, OpenVZ, VirtualBox, and Proxmox VE are being utilized by scientists, mentors, instructors, understudies, and IT associations. Coming up next are the attributes of these hypervisors:

- ❖ ESXi Server is a Type-1 and venture class hypervisor that is utilized to convey and serve virtual machines. VMware is the organization that made it. Versatile Sky X with combination is ESXi's extension. The ESXi is introduced straightforwardly on an exposed metal actual server that is responsible for all essential assets. This is inseparably connected to the bit of a working framework. The main benefits of ESXi incorporate productive equipment segments, lower forthright costs, and a higher virtual machine combination proportion.
- Microsoft's Hyper-V is an equipment virtualization innovation. The hyper-Vprogramme reproduces a virtual machine, which is an actual machine. Each VM works as though it were a machine with a working framework. The VMs are each of the exceptional and indistinguishable. This kind of virtualization is especially helpful for moving VMs to different people, gatherings, and frameworks assuming any issues emerge during responsibilities.
- ❖ Citrix Xen Hypervisor is a virtualization stage that permits you to unite and deal with an assortment of jobs, including applications, organization and capacity settings, working frameworks, adaptability, and execution of work area virtualization. The principle advantages of this hypervisor are reflection for zero

- weakness, live fixing for decreased functional upward and vacation, support for a wide range of GPUs, simplicity of investigating, and long haul administration support/discharge.
- ❖ Kernel-based Virtual Machine (KVM) is an open source hypervisor that oversees both Linux and Windows visitor working frameworks. It gives an answer for Intel VT or AMD-x86 V's equipment expansion. It incorporates loadable piece parts for processors and foundation, for example, kvm-intel.ko and kvm-amd.ko. KVM is comprised of two sections: part space and client space, which are Linux-2.6.20 and QEMU-1.3, individually.
- ❖ Virtual Box is a work area virtualization programming that upholds x86 and intel-64/AMD-64 bit processors and functions as visitors and hosts on Linux, Windows, Mac OS X, and Solaris. It's the GNU General Public License (GPL) rendition of open source programming that is freely accessible. VirtualBox was laid out by a German startup that was subsequently procured by Sun Microsystems. Prophet keeps on dispersing VirtualBox programming in the wake of securing it from Sun. Extra capacities like distant work area convention (RDP) and USB similarity are presented in the shut source variant as a "augmentation pack."
- ❖ Proxmox VE (Virtual Environment) is an open source virtualization stage that firmly incorporates Linux Containers (LXC) and KVM hypervisors. Virtual machines and online points of interaction are controlled through KVM and LXC, individually. It is viable with the two Windows and Linux frameworks. The Proxmox VE is intended for server farms to deal with an assortment of errands, including organizing usefulness, programming characterized capacity assignment, debacle recuperation apparatuses, and high accessibility between servers.
- ❖ Open VZ is an open source compartment based virtualization programming that was initially made for the Linux working framework yet has since been reached out to incorporate help for Apple OS X and Windows. This compartment gives virtual private servers as isolated has and guarantees that presentation is close to local. Matches Virtuozzo holders are provided by Parallels, a Swiss organization, and Open VZ gives a business answer for them.

## 1.2 CONTAINERS

A Container is a standard unit of single programming bundles that involves source code, arrangements, and each of the records expected to run PC applications rapidly and

dependably starting with one climate then onto the next. It further develops proficiency, consistency, rendition control, usefulness, and unwavering quality. A Docker compartment picture is an executable programming bundle that joins framework apparatuses, runtime, framework libraries, framework settings, and code into a solitary unit. The compartment pictures are made in a stacked design, to be more precise. The holder system is displayed in Figure 1.4. Another holder picture is delivered and put to the highest point of the stack, which is alloted a novel ID.

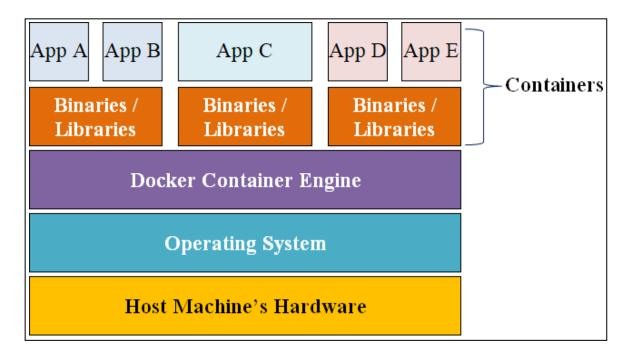


FIGURE-1. CONTAINER ARCHITECTURE

## 1.3 HYPERVISOR CLASSIFICATION

By and large, hypervisors are separated into two classifications:

- I. Hypervisor of Type 1
- ii. Hypervisor Type-2

# 1.4 HYPERVISOR OF TYPE 1

This hypervisor is otherwise called exposed metal design or local hypervisor in light of the fact that it is introduced and run straightforwardly on top of uncovered metal actual machines. On top of this layer, it builds a huge number of virtual PCs.

## 1.5 HYPERVISOR TYPE 2

Type-2 hypervisor programming, otherwise called Hosted Hypervisor/VMM, is programming that sudden spikes in demand for an actual machine in an essential/have Operating System climate.

Control/ Console/
Domain OS

Hypervisor

CPU Manager

Hardware Drivers

Hardware

FIGURE-2. TYPE-1 HYPERVISOR

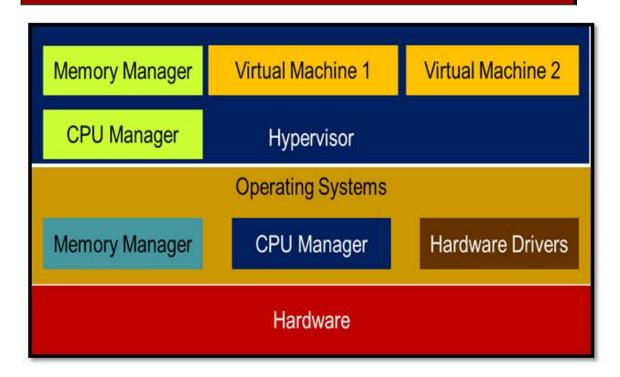


FIGURE-3. TYPE-2 HYPERVISOR

The Type-2 hypervisor runs a visitor Operating System on top of the host Operating System and oversees it. The visitor VMs are upheld by this hypervisor, which oversees hypercalls for memory, CPU, organization, stockpiling, and different assets through the host Operating System. For the end client, the Type-2 hypervisor is the least complex way to deal with work a virtual machine on any PC. Figure 1.10 shows the engineering of a Type-2 hypervisor, which is found in Oracle Virtual Box, BHyVe, Oracle VM for x86, Solaris Zones, VMware Fusion, VMware Workstation, and Parallels.

## 2. REVIEW OF LITERATURE

Ritai et al. 2017, utilized an attempt before-purchase method to guarantee ensured execution and improved asset allotment in information centresutilising the Xen hypervisor. This strategy brought about lower CPU and allotment asset use. (Michael et al. 2017) involved benchmark apparatuses to analyze security dangers and issues in virtualized conditions utilizing different boundaries like solidifying, rollout arranging, danger avoidance, administrative issues, weakness recognition, recuperation and congruity insurance, interruption identification and counteraction, and the end was that security is further developed while giving virtual machines to the purchaser.

Katharina et al. 2017de, veloped the Proteus hypervisor, a confined programming stack that incorporates virtual machine setting exchanging, copying functionalities, and hypercall taking care of instruments utilizing full and para-virtualization. In a multi-center plan, this hypervisor gives trustworthiness, potential, and high usefulness.

Sheng Wei and Fang 2018, fostered a security safeguard called Virtualization Introspection System (VIS) that shields host and visitor PCs from vindictive attacks using KVM-based virtualization and a Heuristics technique in a cloud stage. In both dynamic and static virtual machines, the VIS recognizes virtual machine assaults.

Jayshri& Nitin 2014, analyzed Xen and KVM hypervisors in distributed computing conditions using full and para virtualization and benchmark apparatuses. In cloud conditions, Xen beats KVM, as per this examination. (Shukun&Weijia 2017) utilized open source benchmark devices to feature the benefits and impediments of full virtualization, para-virtualization, and equipment helped virtualization in cloud and Big Data. Virtual assets like CPU, I/O, memory, versatility needs, and installed virtualization were dissected for proficiency.

Raja Wasim et al. 2018, involved pre-duplicate and post-duplicate movement methods in distributed computing conditions to assess virtual machine relocation parts, for example, application execution, data transmission advancement, movement designs, granularity of

movement, and succession utilizing QEMU and KVM hypervisors. Through VM movement, this assessment assists with safeguarding detachment limits and increment network security.

Gabriel &Arif 2018, examined the security worries in a few hypervisors involving outer checking procedures in a virtual climate. It dives into the various kinds of hypervisors, their challenges, security, advantages, and disadvantages in virtualized frameworks. This assessment has been refreshed to resolve the issues with virtualization hypervisors. Nature of administration, application sandboxing, server union, versatile registering, nature of administration, troubleshooting, simplicity of framework the executives, and testing were completely featured in this assessment.

# 3. RESEARCH METHODLOGY

### 3.1 DESIGN OF HYPERVISOR

The experimental writing audit in the previous section gives an encounter that prompts the advancement of a new modified hypervisor that permits different working frameworks to work in equal on an exposed machine in shifted settings. The most common way of fostering a hypervisor is partitioned into four phases: origination, plan, execution, and assessment. The cycles of building a new hypervisor are portrayed in Figure-4.

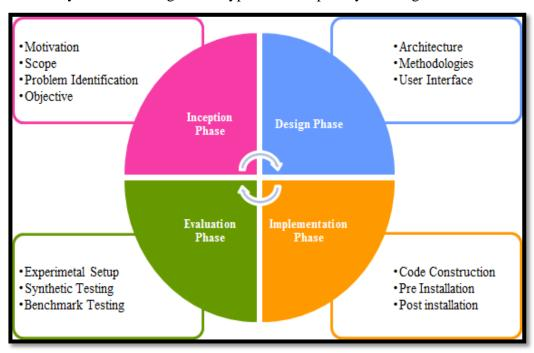


FIGURE-4. PHASESOF CONSTRUCTING A NEW HYPERVISOR

### 3.2.ARCHITECTURE OF MDESK HYPERVISOR

The mDesk hypervisor's engineering is comprised of the mDesk part, which is the fundamental working framework. The part is liable for observing and controlling the execution of framework processes, as well as overseeing VMs and applications. The control center and Virtual Machine Monitor processes run on top of the mDesk portion. The Console is a UI that starts arranging the basic designs, like connection point the executives, low-level setup, and machine access. VMM (Virtual Machine Monitor) is an undertaking for overseeing virtual machines. This VMM gives the execution climate to virtual machines. How much accessible centers, fundamental RAM limit, hard drive limit, Network Interface Card (NIC), and different assets are totally considered while making a virtual machine. The entire plan of the mDesk hypervisor is displayed in Figure-5.

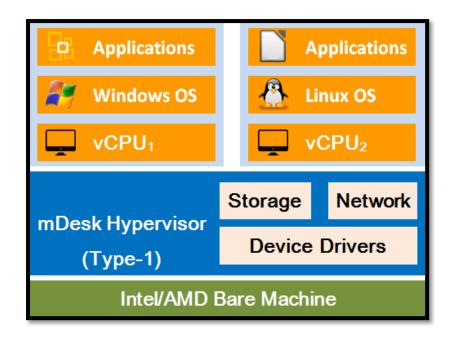


FIGURE-5: ARCHITECTURE OF MDESK HYPERVISOR

## 3.2 METHODOLOGIES

The mDesk hypervisor can be introduced straightforwardly on the exposed PC to take full advantage of all suitable equipment for every virtual machine. The mDesk hypervisor makes these virtual machines. VM creation, for ideal double-dealing of equipment assets and personal time decrease, has been distinguished as the best method to apply in the mDesk hypervisor among the various sorts of hypervisor approaches canvassed in the past part. Type-1 hypervisor, which is the best fit in mDesk hypervisor, is one of these

hypervisors. The actual machine is connected to a terminal with the goal that it very well might be minded a normal premise. To interface through a virtual terminal, you'll require a virtual machine (VM). Each virtual machine ought to have its own terminal. A terminal can associate with a virtual machine anytime and view it. Up to four virtual PCs can be made utilizing the mDesk hypervisor to connect four virtual terminals. To show the virtual machine freely, a virtual terminal is isolated into four individual terminals using 3-Dimension block strategies.

The mDesk hypervisor utilizes shared extra room, which makes it more straightforward to convey or control information between virtual PCs running on various working frameworks. The optional memory is utilized to designate the normal extra room, which is a memory parcel. This parcel utilizes the FAT document framework, which upholds a wide scope of working frameworks. There are an assortment of systems administration associations with look over. All virtual machines worked by the mDesk hypervisor utilize span network associations with interface with one another in a wide range of organizations without interference. Virtual machine associations, both inward and outside, can along these lines be essentially framed.

## 4. RESULTS AND DISCUSSION

## 4.1 EVALUATION OF MDESK HYPERVISOR'S PERFORMANCE

The past section zeroed in on the mDesk hypervisor's plan and execution stages, which included building contemplations, pre-establishment, and post-establishment systems. The trial arrangement for the mDesk hypervisor is depicted in this section. Manufactured tests and benchmark tests are run in the test setting to assess the presentation of the VMs made by the mDesk hypervisor.

## 4.2 EVALUATION PHASE

The open source programming was utilized to carry out the mDesk hypervisor. VM the executives, asset distribution, and terminal sort interface portion for each VM, normal extra room for the VMs, auto-enablement of virtualization innovation in Intel/AMD CPUs, and organization associations between VMs are altogether elements of this hypervisor. Somewhere around two virtual PCs were developed in a solitary actual framework utilizing this hypervisor, and each virtual machine was run all the while with its OS. Besides, the VM arrangement is reliant upon the actual size of the CPU, RAM, HDD, and different assets on the real PC. The absolute number of virtual machines utilized in an actual machine ought to never surpass the exhibition of the machine. Each VM introduces the

important working frameworks and actually takes a look at the common stockpiling region and organization association between the VMs. (2018, Sugumar and Rajam).

The VMs were fabricated utilizing the mDesk hypervisor, and execution was evaluated utilizing engineered tests and benchmarks through the test design. The exploratory arrangement is isolated into two classes: standard VM and VM Extension. The hypervisor is running on an exposed metal PC with an Intel Core i5 third Gen @2.3 GHz processor, 4GB DDR3 RAM, and 500GB of hard plate space. The default VM arrangement makes two virtual machines, but the expansion arrangement makes multiple virtual machines in the uncovered PC. vCPU1, vCPU2, vCPU3, vCPUn.

Table-1: Hardware and Software Configurations-Pcpu and vCPU

System Specificat ion	pCPU	vCPU <sub>1</sub>	vCPU <sub>2</sub>	vCPU <sub>3</sub>	vCPU <sub>4</sub>
Processor		i53 <sup>rd</sup> Gen2.3G		Intel Core i53 <sup>rd</sup> Gen2.3G HzNo.of.Core:	Intel Core i53 <sup>rd</sup> Gen2.3G HzNo.of.Core:
Memory	8GB	2GB	2GB	2GB	2GB
HDD	500GB	100GB	100GB	100GB	100GB
Opera tingSy stem	mDeskHyp ervisor	Windows10- x86_64	Windows7- x86_64	OpenSuSELe ap 42.3- x86_64	Ubuntu16.04L TS- x86_64

The suitable actual machine and its designs for introducing the mDesk hypervisor are recorded in Table-1. It additionally makes sense of the number of virtual PCs this hypervisor can make on a solitary actual machine. It likewise subtleties the Operating Systems for each virtual machine, as well as the assets assigned to them.

## 5. CONCLUSION

Virtualization is a flourishing innovation that guides in the production of another mDesk through superior equipment virtualization. On an independent framework, an endeavor to develop Type-1 hypervisor was attempted and investigated for execution assessment. The client can undoubtedly control the mDesk hypervisor, and the expected goals are met. Two Operating Systems were run simultaneously in their own virtual machine delivered by this hypervisor as a feature of the investigation. Introducing the Windows10, Windows7,

OpenSuSE Leap 42.3, and Ubuntu16.04 LTS Operating System blends on these two virtual PCs permits them to at the same time run. On expansion, the preliminary was extended to permit four Operating Systems to run in virtual machines simultaneously. Engineered and benchmark testing were utilized to analyze the capacity to build a few virtual machines and assess their presentation. The mark cryptographic hash calculation is utilized to assess calculation time and memory utilization during engineered testing. Benchmarking is finished with apparatuses like Geek Bench and Nova Bench, which are industry standard. Computer chip, number, drifting point, essential memory, auxiliary memory, and crypto score are the exhibition viewpoints. The engineered test evaluation discoveries show that the mDesk hypervisor can deal with different undertakings simultaneously with little handling time and proficient CPU and memory use.

The way of behaving of the mDesk hypervisor is researched in view of the perception of execution results, with an ascent in hypervisor trustworthiness and a decrease in PC personal time. In this review, virtualization innovation permits any Intel/AMD based PC to run numerous heterogeneous OS stages simultaneously, giving existing information another aspect. It helps understudies, framework chairmen, specialists, and the showing local area in becoming mindful of the skill of the mDesk hypervisor's effective abuse of equipment assets.

#### 6. REFERENCES

- ❖ Lei Xu, ZonghuiWang, and WenzhiChen, 2018, 'The Study and Evaluation of ARM-Based Mobile Virtualization', International Journal of Distributed Sensor Networks Volume, 10 pages, Hindawi Publishing Corporation.
- ❖ Lei Yu, *et al*, 2018, 'SNPdisk: An Efficient Para-Virtualization Snapshot Mechanism for Virtual Disks in Private Clouds', IEEE Network, pp. 20-26.
- ❖ Lizhe Wang, Gregor von Laszewski, Jie Tao, and Marcel Kunze, 2018, 'Grid Virtualization Engine: Design, Implementation, and Evaluation', IEEE Systems Journal, Vol. 3, No. 4, December.
- ❖ Lucas Chaufournier, Prateek Sharma, Prashant Shenoy, Y.C. Tay, 2018, 'Containers and Virtual Machines at Scale: A Comparative Study', ACM.
- ❖ Megumi Ito and Shuichi Oikawa, 2018, 'Mesovirtualization: Lightweight Virtualization Technique for Embedded Systems', International Federation for Information Processing, pp. 496–505.
- ❖ Michael Pearce, Sherali Zeadally, and Ray Hunt, 2018, 'Virtualization: Issues, Security Threats, and Solutions', ACM Computing Surveys, Vol. 45, No. 2, Article 17:1-17:39.

- Ming Zhao, Jian Zhang and Renato J. Figueiredo, 2017, 'Distributed File System Virtualization Techniques Supporting On-Demand Virtual Machine Environments for Grid Computing', The Journal of Cluster Computing 9, 45–56, Springer.
- ❖ Monali G.Sonule and Prof.Swati Nikam, 2017, 'Improved Energy Consumption and Resource Utilization through Sensor Virtualization inSmart home', International Journal Of Engineering And Computer Science, Vol. 4., pp. 10152-10157.
- ❖ Monirul Sharif, Wenke Lee, Weidong Cui, Andrea Lanzi, 2017, 'Secure In-VM Monitoring Using Hardware Virtualization', ACM.
- ❖ Mosharaf Chowdhury, Muntasir Raihan Rahman, and Raouf Boutaba, 2017, 'ViNEYard: Virtual Network Embedding Algorithms with Coordinated Node and Link Mapping', IEEE/ACM Transactions on Networking, Vol. 20, No. 1, pp. 206-219, IEEE.
- ❖ Mosharaf Kabir Chowdhury N.M and Raouf Boutaba, 2017, 'A Survey of Network Virtualization', Technical Report: CS-25, David R. Cheriton School of Computer Science, University of Waterloo, Waterloo, Ontario, Canada.
- ❖ Nadir Kiyanclar, *et al*, 2017, 'Maestro-VC: On-Demand Secure Cluster Computing Using Virtualization', National Center for Supercomputing Applications (NCSA), University of Illinois at Urbana-Champaign.